

Reactor®

Air, Electric and Hydraulic Proportioners



High performance plural-component proportioning systems

- For foams and coatings
- Engineered to be the most dependable line of proportioners in the industry
- A full line of proportioners with 10 models to choose from
- System controls with diagnostics, auto-shutdown and job data reporting

Engineered for Performance

Designed to apply foam, polyurea and other materials that require accurate temperatures and pressures

Increase your productivity with Reactor's advanced features

- Easy-to-use, easy-to-learn system controls reduce training time and increase productivity
- · Digital controls, system diagnostics and auto shutdown features prevent crossovers

Maximize spray time

- Fewer parts and modular design minimize costs and time spent on maintenance
- · Quick knock down fluid sections in the Reactor streamline maintenance and service
- Fusion gun has fewer parts, is easy to clean and is proven the most dependable gun in the business

Digital User Interface

Separate temperature and motor controls allow you to quickly set, maintain and monitor machine performance. Results in better quality of sprayed material.



NEW Circulation Valves

Designed to reduce isocyanate crystallization while offering more controlled pressure balancing

NEW Hose Control

Reliable and accurate hose connection system. Flexible fluid temperature sensor allows you to monitor and control temperature closer to the gun.

NEW Troubleshooting Y-Strainer

Analog temperature and pressure gauges are standard.

Optional Data Recording

Record and compare actual temperatures and pressures of sprayed materials for critical applications.

NEW Electronic Platform


Circuit board is divided into easyto-replace modules that simplify troubleshooting and maintenance, maximizing spray time.

A Complete Line of Reactor Systems

Entry-level to high-output systems for ultimate coatings results



From entry-level models to high-output systems, there's a Reactor proportioning system that's perfect for your specific application. Designed with the user in mind, the advanced features in the Reactor system provide the ultimate coating solution.



Applications

Polyurethane Foam

- Wall insulation
- Tank and pipe coating
- Roof insulation
- In-plant OEM
- · Rim and band joist

Polyurea

- · Concrete joint filling
- Potable water
- Truck bedliners
- Adhesives and caulks
- Marine and shipbuilding
- Wastewater treatment
- Secondary containment
- Waterproofing

Air, Electric and Hydraulic Systems

No matter what the application, Graco has the solution

Which system is right for you?

Graco Reactor proportioners are available with air, electric or hydraulic pumps. Each system has its own unique benefits:

AIR-DRIVEN

- · Entry-level proportioning system
- Low-output applications
- · Easy to use
- . Minimal system feedback for operator

ELECTRIC

- The most popular proportioning system
- High value for great performance
- Mid- to high-output applications
- Provides operator with material data and system diagnostics for total control

HYDRAULIC

- Top of the line system for high-production professionals
- Highest value for the greatest performance
- High-output applications
- · Ideal for in-plant OEMs
- Provides superior, uninterrupted performance
- Provides operator with material data and system diagnostics for total control







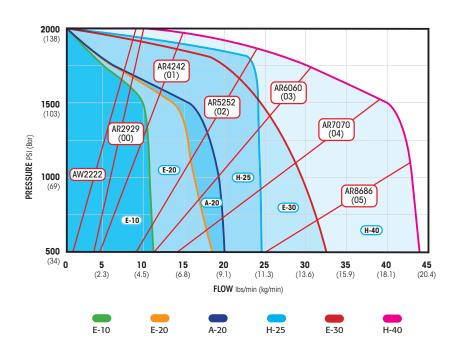
REACTOR MODEL	E-10	A-20	E-20	E-30	H-25	H-40	E-XP1	E-XP2	H-XP2	H-XP3
FOAM APPLICATIONS										
Patching and prep work	•									
Window repair	•									
Wall insulation		•	•	•	•					
In-plant OEM		•	•	•	•					
Rim and band joist	•	•	•	•	•					
Roof insulation				•		•				
High volume residential insulation				•		•				
High volume in-plant OEM					•	•				
Tank and pipe insulation		•	•	•	•					
COATINGS APPLICATIONS										
Concrete joint filling and floor applications	•						•			
Small tank spraying	•						•			
Concrete							•	•	•	•
Potable water						•	•	•	•	
Truck bedliners							•	•	•	•
Marine and shipbuilding							•	•	•	•
Wastewater treatment							•	•	•	•
Secondary containment							•	•	•	•
Waterproofing							•	•	•	•

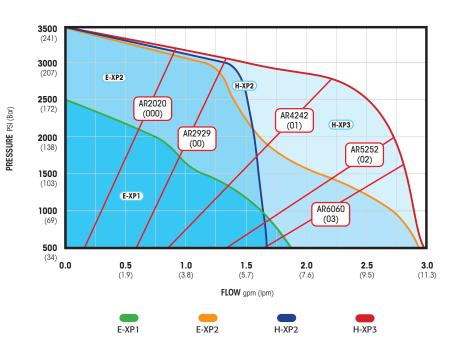
A Complete High-Performance System

Performance, control and accuracy for the ultimate plural-component proportioning solution

Performance charts

Use these charts to help identify the Reactor that will work most efficiently with each mix chamber. Flow rates are based on a material viscosity of 60 cps. See examples to the right of each chart.





EACTOR FOR FOAM

HOW TO USE THIS CHART

- · Select spray pressure
- · Select mix chamber
- Choose Reactor model
- Onoose ricación model

Note: Darker shading includes Reactor models shown in lighter shaded areas.

EXAMPLES

- A Mix chamber: AR7070 (04)
 Pressure: 1100 psi
 Flow rate: 35 lbs/min*
 Reactor E-30 and H-40
- B Mix chamber: AR6060 (03) Pressure: 1250 psi Flow rate: 22 lbs/min* Reactor H-25, E-30, H-40
- C Mix chamber: AR5252 (02) Pressure: 1000 psi Flow rate: 12 lbs/min* Reactor A-20, E-20, E-30, H-25, H-40

HOW TO USE THIS CHART

- Select spray pressure
- Select mix chamber
- Choose Reactor model

Note: Darker shading includes Reactor models shown in lighter shaded areas.

EXAMPLES

- A Mix chamber: AR4242 (01) Pressure: 2000 psi Flow rate: 1.6 gpm* Reactor H-XP3
- B Mix chamber: AR2929 (00) Pressure: 1500 psi Flow rate: 0.9 gpm* Reactor E-XP1, E-XP2, H-XP2,
- C Mix chamber: AR2020 (000) Pressure: 2750 psi Flow rate: 0.8 gpm*

Reactor E-XP2, H-XP2, H-XP3

^{*} Output of flat tip will be slightly less than round equivalent.

The Reactor Line

Technical Specifications and Ordering Information











REACTOR FOR FOA	M				
	Air-Driven (A-Series)	Electric (E-Series)		Hydraulic (H-Series)	
Model	REACTOR A-20	REACTOR E-20	REACTOR E-30	REACTOR H-25	REACTOR H-40
Max Working Pressure	2000 psi (138 bar)	2000 psi (138 bar)	2000 psi (138 bar)	2000 psi (138 bar)	2000 psi (138 bar)
Max Hose Length	210 ft (64m)	210 ft (64 m)	310 ft (94 m)	310 ft (94m)	410 ft (125m)
Output	20 lb/min (9 kg/min)	18 lb/min (8.1 kg/min)	34 lb/min (15.3 kg/min)	25 lb/min (11.3 kg/min)	45 lb/min (20 kg/min)
Air Consumption @ 100 psi	26 scfm (12 l/sec)	Does not apply	Does not apply	Does not apply	Does not apply
Heater Wattage	6,000 watts	6,000 watts	10,200 watts 15,300 watts	8000 watts 15,300 watts	12,000 watts, 15,300 watts 20,400 watts
Weight	250 lbs (114 kg)	340 lbs (154 kg)	400 lbs (181 kg)	8 kW: 535 lbs (243 kg) 15 kW: 562 lbs (255 kg)	597 lbs (271 kg)
Ordering Information	With 6.0 kW heater: 39A-230V, 1-ph 253834 (Packaget) 253831 (Bare) 22A-230V, 3-ph 253834 (Packaget) 253831 (Bare) 14A-400V 3-ph (4-wire) 253834 (Packaget) 253831 (Bare)	With 6.0 kW heater: 48A-230V, 1-ph 248718 (Package†) 246025 (Bare) 32A-230V, 3-ph 248720 (Package†) 246034 (Bare) 24A-400V, 3-ph 248719 (Package†) 246030 (Bare)	With 10.2 kW heater: 78A-230V, 1-ph 248721 (Packaget) 246026 (Bare) 50A-230V, 3-ph 248723 (Packaget) 246035 (Bare) 34A-400V, 3-ph 248722 (Packaget) 246031 (Bare) With 15.3 kW heater: 100A-230V, 1-ph 248733 (Packaget) 248657 (Bare) 62A-230V, 3-ph 248735 (Packaget) 248658 (Bare) 35A-400V, 3-ph 248734 (Packaget) 248659 (Bare)	With 8.0 kW heater: 69A-230V, 1-ph 255010 (Package†) 255400 (Bare) 46A-230V, 3-ph 255011 (Package†) 255401 (Bare) 35A-400V, 3-ph 255012 (Package†) 255402 (Bare) With 15.3 kW heater: 100A-230V, 1-ph 255016 (Package†) 255406 (Bare) 59A-230V, 3-ph 255017 (Package†) 255407 (Bare) 35A-400V, 3-ph 255018 (Package†) 255408 (Bare)	With 12.0 kW heater: 100A-230V, 1-ph 255000 (Package†) 253400 (Bare) With 15.3 kW heater: 71A-230V, 3-ph 255001 (Package†) 253401 (Bare) 41A-400V, 3-ph 255002 (Package†) 253402 (Bare With 20.4 kW heater: 90A-230V, 3-ph 255007 (Package†) 253407 (Bare) 52A-400V, 3-ph 255008 (Package†) 253408 (Bare)
Operation manual	311511	309551	309551	312062	312062
Repair manual	311512	309574	309574	312063	312063

[†]Packages include 50 ft (15m) heated hose, 10 ft (3m) heated whip hose and Air-Purge Fusion Gun.









REACTOR FOR COATINGS				
	Electric (E-Series)		Hydraulic (H-Series)	
Model	REACTOR E-XP1	REACTOR E-XP2	REACTOR H-XP2	REACTOR H-XP3
Max Working Pressure	2500 psi (172 bar, 17.2 MPa)	3500 psi (240 bar, 24.0 MPa)	3500 psi (240 bar, 24.0 MPa)	3500 psi (240 bar, 24.0 MPa)
Max Hose Length	210 ft (64 m)	310 ft (94 m)	310 ft (94m)	410 ft (125m)
Output	1.0 gpm (3.8 lpm)	2.0 gpm (7.6 lpm)	1.5 gpm (5.7 lpm)	2.5 gpm (9.5 lpm)
Air Consumption @ 100 psi	Does not apply	Does not apply	Does not apply	Does not apply
Heater Wattage	10,200 watts	15,300 watts	15,300 watts	20,400 watts
Weight	342 lbs (155 kg)	438 lbs (199 kg)	562 lbs (255 kg)	597 lbs (271 kg)
Ordering Information	With 10.2 kW heater: 69A-230V, 1-ph 248706 (Package†)246024 (Bare) 43A-230V 3-ph 248708 (Package†)246033 (Bare 24A-400V 3-ph 248707 (Package†)246029 (Bare)	With 15.3 kW heater: 100A-230V, 1-ph 248709 (Packaget) 246028 (Bare) 62A-230V, 3-ph 248711 (Packaget) 246036 (Bare) 35A-400V, 3-ph 248710 (Packaget) 246032 (Bar	With 15.3 kW heater: 100A-230V, 1-ph 255013 (Packaget) 255403 (Bare) 62A-230V, 3-ph 255014 (Packaget) 255404 (Bare) 35A-400V, 3-ph 255015 (Packaget) 255405 (Bare)	With 20.4 kW heater: 90A–230V, 3-ph 255004 (Package†) 253404 (Bare) 52A–400V, 3-ph 255005 (Package†) 253405 (Bare)
Operation manual	309551	309551	312062	312062
Repair manual	309574	309574	312063	312063

[†]Package includes: 50 ft (15m) heated hose, 10 ft (3m) heated whip hose and Air-Purge Fusion Gun (246100 with 000 mix chamber included).

Reactor System Components

How to select system components for your Reactor

Select a Reactor

Choose from 10 models with air, electric, or hydraulic motors.

KEY FEATURES:

- · Quick knock down fluid sections
- · Optional data reporting capabilities
- Foam models rated at 2000 psi (138 bar, 13.8 MPa)
- Polyurea models rated up to 3500 psi (240 bar, 24.0 MPa)

Select Heated Hoses

Choose from pressure ratings of 2000 psi or 3500 psi (138 to 240 bar, 13.8 to 24.0 MPa). Choose 3/8 or 1/2 IDS.

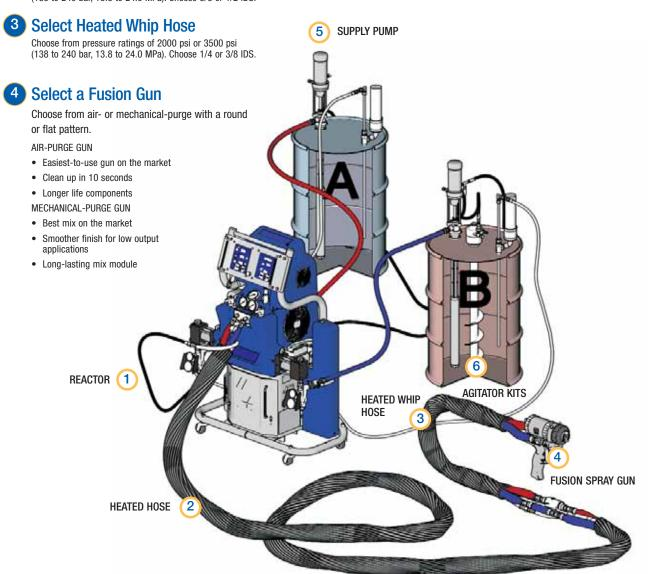
Select Supply Processing Equipment

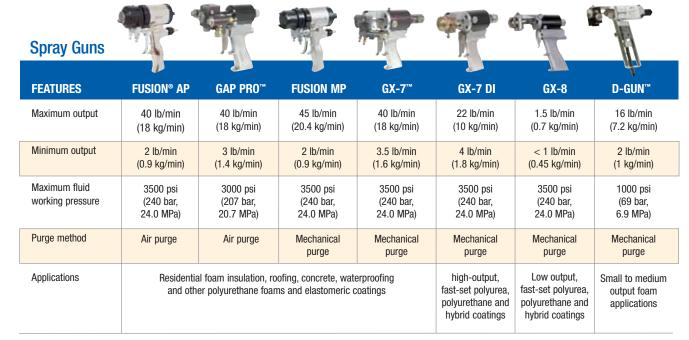
5 SUPPLY PUMP
Choose from diaphragm or piston pumps for standard
materials in drum-mount or wall-mount. Select a 2:1
piston pump for materials with higher viscosities.

AGITATOR KITS

Choose a kit to agitate your resin for a consistent coating.

Graco's patented Twistork® agitators are very low shear to minimize material frothing.





For a complete listing of compatible Graco spray guns, call 1-877-844-7226 or visit www.graco.com to receive the Fusion brochure (part number 300615D).

Reactor E-10 – Compact and Portable

Get in and get smaller jobs done fast without sacrificing performance. Graco's portable E-10 sprayers are ideal for plural-component spray, joint-fill jobs and touch-ups. With smart controls that are easy to setup and simple to operate, the E-10 is a natural complement to any proportioning equipment line-up.

- · Small size is ideal for on-site portability and hard-to-reach areas
- · One-person operation saves time and money
- · Use as an add-on to your existing spray business
- Versatile switch from cold spray to hot spray to foam
- Saves 30% on material costs compared to disposable foam systems
- · Cost-effective alternative to froth packs

Applications

Foam Insulation

- Rim joists
- Roof patching
- Prep work
- Window repair
- · High rise apartments

Coatings

- · Small industrial jobs
- · Concrete joint filling and flooring applications
- Small tank spraying using cold spray polyurea
- Industrial maintenance



Specifications and ordering information: page 10

Ordering Information

To get genuine Graco accessories, see your nearest Graco Distributor, or call Graco at 1-877-844-7226



Reactor E-10

Specifications:
Maximum working pressure 2000 psi (138 bar, 13.8 MPa)
Max hose length
Maximum output
Heater power 120V models: 850 W each; 1700 W total
230V models: 1000 W each; 2000 W total
Tank capacity
Weight
Unheated: 150 lb (68 kg)
Instruction manual

Air consumption Unheated joint fill units 2 cfm @ 100 psi (70 bar, 7 MPa

Unheated cold spray units ... 16 cfm @ 100 psi (70 bar, 7 MPa Heated units with Fusion gun 2.5 cfm @ 100 psi (70 bar, 7 MPa)

Reactor E-10 Ordering Information

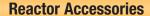
E-10 Systems

120V, heated, 2 cord, 35 ft 5-hose bundle, AP gun 249800 249802 230V, heated, 2 cord, 35 ft 5-hose bundle, AP gun 249804 230V, heated, 1 cord, 35 ft 5-hose bundle, AP gun 120V, ambient, 35 ft 3-hose bundle, 2K Ultra-Lite® gun, 249806 complete kit

249808 230V, ambient, 35 ft 3-hose bundle, 2K Ultra-Lite gun, complete kit

E-10 Bare Proportioners

249570	120V heated, (2) 15A cords, 1,700 W
249571	230V heated, (2) 10A cords, 2,000 W
249572	230V heated, (1) 20A cord, 2,000 W
249576	120V unheated, (1) 15A cord
249577	230V unheated, (1) 10A cord



247827 Heater control module 247828 A. B. hose heater power module Modular heater control to retrofit electric/hydraulic units 247838 255149 Circulation valve - ISO only 255150 Circulation valve - resin only 255148 Circulation valve kit - includes ISO & resin circulation valves, Fusion grease and grease gun

Reactor Heater Packs

246364	15,300 watt, 230 volt single phase
246365	6,000 watt, 230 volt single phase
246607	10,200 watt, 230 volt single phase
246760	6,000 watt, 230 volt three phase
246761	6,000 watt, 400 volt three phase with neutral
246762	10,200 watt, 230 volt three phase
0.40700	10,000 11,100 11,11 1, 11,11

246763 10,200 watt, 400 volt three phase with neutral

15,300 watt, 230 volt three phase 246764

246765 15,300 watt, 400 volt three phase with neutral

Manuals

246051

309572	Operation manual, Hoses
309812	Operation manual, Reactor Heater Packs
309813	Repair manual, Reactor Heater Packs

Heated Hoses



Hoses, 2000 psi (138 bar)

246045	1/4 in x 50 ft (6.3 mm x 15 m)
246046	3/8 in x 50 ft (9.5 mm x 15 m)
246047	1/2 in x 50 ft (12.7 mm x 15 m)
246048	1/4 in x 25 ft (6.3 mm x 7.6 m)
246049	3/8 in x 25 ft (9.5 mm x 7.6 m)
246074	1/4 in x 50 ft (6.3 mm x 15 m), no thermocouple wire
246075	3/8 in x 50 ft (9.5 mm x 15 m), no thermocouple wire
246076	1/2 in x 50 ft (12.7 mm x 15 m), no thermocouple wire
246678	3/8 in x 50 ft (9.5 mm x 15 m), with scuffguard™
246050	1/4 in x 10 ft (6.3 mm x 3 m)

Hoose 2500 pci (240 bor)

Hoses, 3500 p	OSI (240 Dar)
246052	1/4 in x 50 ft (6.3 mm x 15 m)
246053	3/8 in x 50 ft (9.5 mm x 15 m)
246054	1/2 in x 50 ft (12.7 mm x 15 m)
246679	3/8 in x 50 ft (9.5 mm x 15 m), with scuffguard
246055	1/4 in x 10 ft (6.3 mm x 3 m), with scuffguard
246056	3/8 in x 10 ft (9.5 mm x 3 m), with scuffguard

3/8 in x 10 ft (9.5 mm x 3 m)

Heated Hoses

	_	
HOSE	Access	SOLIDS

246077	10 ft (3 m) braided polyester mesh scuffguard
246078	50 ft (15 m) braided polyester mesh scuffguard
246456	50 ft (15 m) polyethylene scuffguard
246805	25 ft (7.6 m) braided polyester mesh scuffguard
248921	Heated hose controller, 2700 watt, allows Reactor heated hose extended past 300 ft (91 m) requires 200-230 volts at 15 amps
15B296	50 ft (15 m) FTS cable
261821	Heated hose jumper (required when not using heated whip)
15C626	25 ft (7.6 m) Fluid Temperature Sensor (FTS) cable
261669	Fluid temperature sensor
15F028	Band heater, 1000 watt, for 55 gal drum, 230 volt
261821	Power-lock™ splice kit
15M312	Power-lock™ splice kit (20-pk) (enough for 10 hoses)



Supply Pumps and Agitators

Complete Supply Pump Systems

Includes the	following: All air and fluid fittings, hoses for 2 pumps.
246655	Complete TRITON® 308 (246677) supply pump system
246369	Complete Husky 515 (246481) supply pump system
246375	Complete Husky 716 (246482) supply pump system
246376	Complete Husky 1040 (246676) supply pump system
246081	Complete T2 (246898) supply pump system

Supply Pumps with Drum Riser Tube				
TRITON 308 diaphragm pump, aluminum, 3/8 in fluid outlet, 115 psi max air inlet, 2.0 gpm @ 60 cpm, 1.7 cfm per gpm				
Husky™ 515 diaphragm pump, acetal bolted design, 100 psi max air inlet, 7.5 gpm @ 60 cpm, 3 cfm per gpm				
Husky 716 diaphragm pump, aluminum clamped design, 100 psi max air inlet, 7.5 gpm @ 60 cpm, 3 cfm per gpm				
Husky 1040 diaphragm pump for trailer mounts - aluminum, bolted, wall mount, 120 psi max air inlet, 7.5 gpm @ 60 cpm, 1 cfm per gpm				
T2 2:1 ratio piston pump for higher viscosity materials - 405 psi max fluid psi, 5.0 gpm @ 100 cpm				
5.1 Monark drum pump, for high viscosity materials, 900 psi max fluid psi, 10 ft (3 m) hose, 3/4 npt (m), air regulator, manual 310863				

Double Supply Pumps with Fluid Plumbing

0.40077	TDITON 000 (040004) 10 # 0/4 := (0 == 10 ====)
246677	TRITON 308 (246654), 10 ft x 3/4 in (3 m x 19 mm) supply hose
246481	Husky 515 (246366), 10 ft x 3/4 in (3 m x 19 mm) supply hose
246482	Husky 716 (246367), 10 ft x 3/4 in (3 m x 19 mm) supply hose
246676	Husky 1040 (246368), 10 ft x $3/4$ in (3 m x 19 mm) supply hose, 6 ft x $3/4$ in (1.8 m x 19 mm) suction hose
246898	T2 2:1 ratio piston pump (295616), 10 ft x $3/4$ in (3 m x 19 mm) supply hose

Supply Pump Accessories

246419	55 gal (208 l) feed pump tube with inlet ball check
246477	3/4 in (19 mm) bung return tube with air dryer port
246483	Air distribution kit, 120 psi (8.4 bar, 0.84 MPa) for two feed pumps and a Fusion gun
246640	Desiccant dryer kit
246978	Reactor manifold circulation kit with return tubes, return fluid lines and dryers $$
15C381	Desiccant replacement

Manuals

309815	Supply pump
309827	Air supply kit
309852	Circulation and return tube

Agitator

224854	Iwistork® CS, air-operated, 1-1/2 HP, 37.3 in (0.9 m) length
235534	Twistork SST, air-operated, 1-1/2 HP, 37.3 in (0.9 m) length
236629	Twistork SST, air-operated with built-in return tube, 3/4 HP, 47.5 in (1.2 m) in length
248824	Twistork CS, air-operated (224854), 1-1/2 HP, 37.3 in (0.9 m) with air connection, hose



ABOUT GRACO

PROVEN QUALITY. LEADING TECHNOLOGY.

Founded in 1926, Graco is a world leader in fluid handling systems and components. Graco products move, measure, control, dispense and apply a wide range of fluids and viscous materials used in vehicle lubrication, commercial and industrial settings.

The company's success is based on its unwavering commitment to technical excellence, world-class manufacturing and unparalleled customer service. Working closely with qualified distributors, Graco offers systems, products and technology that set the quality standard in a wide range of fluid handling solutions. Graco provides equipment for spray finishing, protective coating, paint circulation, lubrication, and dispensing sealants and adhesives, along with power application equipment for the contractor industry. Graco's ongoing investment in fluid management and control will continue to provide innovative solutions to a diverse global market.

GRACO LOCATIONS

MAILING ADDRESS

P.O. Box 1441 Minneapolis, MN 55440-1441 Tel: 612.623.6000 Fax: 612.623.6777

AMERICAS

MINNESOTA

Worldwide Headquarters Graco Inc. 88-11th Avenue N.E. Minneapolis, MN 55413

EUROPE

BELGIUM

European Headquarters
Graco N.V.
Industrieterrein-Oude Bunders
Slakweidestraat 31
3630 Maasmechelen,
Belgium
Tel: 32.89.770.700
Fax: 32.89.770.777

ASIA PACIFIC

AUSTRALIA Graco Australia Pty Ltd

P.O. Box 558 Level 2 / 541 Blackburn Rd. Mount Waverley VIC 3149 Australia Tel: 61.3.9550.0848

Fax: 61.3.9550.0848

CHINA

Graco Fluid Equipment (Shanghai) Co. Ltd. Room 118 1st Floor No.2 Xin Yuan Building No.509 Cao Bao Road Shanghai, P.R. China 200233 Tel: 86.21.649.50088 Fax: 86.21.649.50077

INDIA

Graco (HK) Ltd. India Liaison Office Room 103, Level 4, Augusta Point Golf Course Road Gurgaon, Haryana, India 122001 Tel: +91.124.435.4208

JAPAN Graco K.K.

1-27-12 Hayabuchi Tsuzuki-ku Yokohama City, Japan 2240025 Tel: 81.45.593.7300 Fax: 81.45.593.7301

KOREA

Graco Korea Inc.
Choheung Bank Building
4th Floor #1599
Gwanyang-Dong, Dongan-Ku,
Anyang-Si, Gyunggi-Do,
Korea 431-060
Tel: 82(Korea).31.476.9400
Fax: 82(Korea).31.476.9801

SALES/DISTRIBUTION/SERVICE

Call today for product information or to request a demonstration.

1.877.84GRACO (1-877-844-7226) or visit us at www.graco.com.

Graco Inc. is registered to I.S. EN ISO 9001

North America

Industrial Customer Service 800-328-0211 FAX 877-340-6427

©2002-2007 Graco Inc. 300628 Rev. C 5/07 All written and visual data contained in this document are based on the latest product information available at the time of publication. Graco reserves the right to make changes at any time without notice. All other brand names or marks are used for identification purposes and are trademarks of their respective owners.